

# Miniature Power PCB Relay PB

- 1pole 10A, 1 form C (CO) or 1 form A (NO)
- Environmentally-friendly cadmium-free contacts
- Class F coil system standard
- Compact and simple design gives high process security

White goods, small home appliances, heating temperature controllers.

Product in accordance to IEC 60335-1

VDE Cert. No. 40008364, UL E214025 Technical data of approved types on request



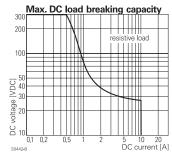
Coil Data	PB1	PB5	PB6
Coil voltage range	5 to 48 VDC	5 to 24 VDC	5 to 36 VDC
Operative range, IEC 61810	2	2	2

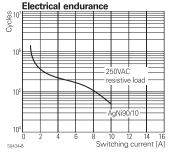
### **Contact Data**

Approvals

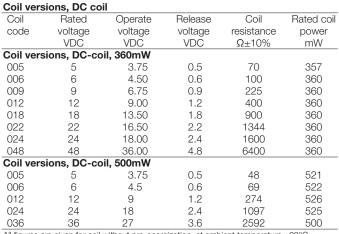
Typical applications

Contact Data					
Contact arranger	nent	1 form C (CO) or 1 form A (NO)			
Rated voltage		250VAC			
Max. switching ve	oltage	400VAC			
Rated current		10A			
Limiting making o	Limiting making current, max 4 s, duty factor 10% 15A				
Breaking capacity	y max.	2500VA			
Contact material		AgNi 90/10, AgSnO <sub>2</sub>			
Frequency of ope	eration, with/witl	hout load 360/36000h-1			
Operate/release time max. 10/20ms					
Bounce time max., form A/form B 10/15ms					
Contact ratings	i				
Туре	Contact	Load	Cycles		
IEC 61810					
PB114; PB113	A/B (NO/NC)	10A/3A, 250VAC, cosφ=1, 85°C	30x10 <sup>3</sup>		
PB114; PB514	A of C	10A, 250VAC, cosφ=1, 85°C	30x10 <sup>3</sup>		
PB134; PB133	A (NO)	10A, 250VAC, cosφ=1, 85°C	20x103		
PB134	A (NO)	6.5A, 440VAC, cosφ=1, 85°C	50x10 <sup>3</sup>		
PB634	A (NO)	10A, 250VAC, cosφ=1, 85°C	100x103		
UL 508					
PB1x4	A (NO)	10A, 250VAC, cosφ=1, 85°C	20x10 <sup>3</sup>		
PB113	A (NO)	10A, 250VAC GP, 85°C	6x10 <sup>3</sup>		
PB5x4	A (NO)	10A, 250VAC GP, 85°C	20x10 <sup>3</sup>		
PB634	A (NO)	10A, 250VAC GP, 85°C	100x103		
Mechanical endu	rance, DC coil	5x10 <sup>6</sup> operations			

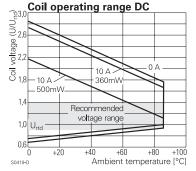




(typical values for PB134)



All figures are given for coil without pre-energization, at ambient temperature +23°C.



Other coil voltages on request

## Insulation Data

insulation bata		
Initial dielectric strength		
between open contacts	1000Vrms	
between contact and coil	2500Vrms	
Clearance/creepage		
between contact and coil		
form C (CO) version	≥3/4mm	
form A (NO) version	≥4/5mm	
Material group of insulation parts	Illa	
Tracking index of relay base	PTI250	

01-2019, Rev. 0119 www.te.com © 2014 Tyco Electronics Corporation, a TE Connectivity Ltd. company.

Catalog and product specification according to IEC 61810-1 and to be used only together with the 'Definitions' section.

Catalog and product data is subject to the terms of the disclaimer and all chapters of the 'Definitions' section, available at http://relays.te.com/definitions

Catalog product data, 'Definitions' section, application notes and all specifications are subject to change.

1

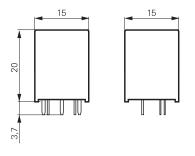


## Miniature Power PCB Relay PB (Continued)

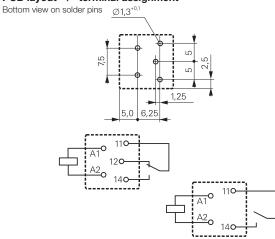
### **Other Data**

Material compliance: EU RoHS/ELV, China RoHS, REACH, Halogen content				
refer to the Product Compliance Support Center at				
www.te.com	www.te.com/customersupport/rohssupportcenter			
Resistance to heat and fire				
version PB1, PB5	according EN60335, par.30			
Ambient temperature, DC coil	-40 to +85°C			
Category of environmental protection				
IEC 61810	RTII - flux proof			
Vibration resistance (functional), form A/form B, 30 to 400Hz				
PB1, PB6	>10/4g			
PB5	>10/6 g			
Shock resistance (destructive)	>100g			
Terminal type	PCB-THT			
Weight	5.4g			
Resistance to soldering heat THT				
IEC 60068-2-20	270°C/10s			
Packaging/unit	tube/35 pcs., box/1050 pcs.			

#### Dimensions



### PCB layout<sup>1)</sup> / terminal assignment



### <sup>1)</sup> Layout note:

No openings (e.g. holes, slots, cutouts, unused pins, open through connections, etc.) allowed under the relay base. The relay base must be fully covered by the PCB, recommended minimum distance between the relay and the edge of the printed circuit board is 5 mm. For more information, please contact our application support.

Product	code structure		Typical product code <b>PB</b>	1	1	4	012
Туре							
	Miniature Power PCB Relay PB						
Version							
1	Standard version	5	500 mW version				
		6	High performance version (form A version only)				
Contact a	arrangement				-		
1	1 form C contact (1 CO)	3	1 form A contact (1 NO)				
Contact r	naterial						
3	AgSnO <sub>2</sub>	4	AgNi 90/10				
Coil							
Co	bil code: please refer to coil versions tal	ble					

Coil **Contact material** Product code Version Contacts Part number 6-1415535-8 6-1415535-9 PB113009 Standard 1 form C AgSnO 9VDC PB113012 class F CO contact 12VDC PB113024 24VDC 2-1415543-0 PB114005 AgNi 90/10 5VDC 6-1415029-1 PB114006 6VDC 7-1415029-1 PB114012 8-1415029-1 12VDC 9-1415029-1 PB114024 24VDC PB134005 5VDC 1 form A 1415030-1 PB134006 1 NO contact 6VDC 1-1415030-1 PB134012 12VDC 2-1415030-1 PB134024 24VDC 3-1415030-1 PB514012 500 mW 1 form C 12VDC 2-1415538-5 PB514024 version 1 CO contact 5-1415535-6 24VDC PB634005 High 1 form A 5VDC 3-1415541-8 3-1415541-9 PB634006 performance 1 NO contact 6VDC PB634009 4-1415541-0 version 9VDC 4-1415541-1 PB634012 12VDC PB634024 24VDC 4-1415541-2 PB634036 36VDC 4-1415541-3

01-2019, Rev. 0119 www.te.com © 2014 Tyco Electronics Corporation, a TE Connectivity Ltd. company. Catalog and product specification according to IEC 61810-1 and to be used only together with the 'Definitions' section.

Catalog and product data is subject to the terms of the disclaimer and all chapters of the 'Definitions' section, available at <a href="http://relays.te.com/definitions">http://relays.te.com/definitions</a>

Catalog product data, 'Definitions' section, application notes and all specifications are subject to change.